

laboratory of acoustics



NBN EN ISO 17025:2017 EA MLA signatory

NOISE LAB REPORT Number A-2022LAB-014-10-43859_E

Customer :	Texdecor Rue d'Hem, 2 59780 Willems France	
Contacts :	Client : Noise lab :	Max Olivier Loubert Els Meulemans
Tests : Product name :	Measurement of sound Texdecor - SlimPanel 9	absorption in the reverberation room
Normative references: NBN EN ISO 354:2003 NBN EN ISO 11654:1997 NBN ISO 9613-1:1996 ISO 12999-2:2020	Acoustics - Sound abs Acoustics - Attenuatior part 1 : Calculation of t	nent of sound absorption in a reverberation room orbers for use in buildings - Rating of sound absorption n of sound during propagation outdoors - he absorption of sound by the atmosphere ion and application of measurement uncertainties in building acoustics on

To perform the above measurements, the laboratory of Daidalos Peutz is accredited by BELAC, "The Belgian Accreditation Body", under the certificate nr N°451-TEST. The activities covered by this accreditation certificate are covered by the EA MLA. BELAC is a signatory of all existing multilateral agreements and recognition agreements of International Laboratory Accreditation Cooperation (ILAC). In this way, reports issued by BELAC accredited bodies are internationally accredited.

Date and reference of the request:	2/02/2022	2022LAB-014
Date of receipt of the specimen(s):	29/01/2020	10
Date of construction:	29/01/2020	
Date of tests:	29/01/2020	
Date of preparation of the report:	2/02/2022	

This test report together with its annexes contains : 9

Abeenth

pages and must be multiplied only in its entirety

Technical Manager,

Laboratory Engineer,

Gert-Jan Loobuyck

Paul Mees





NBN EN ISO 17025:2017 EA MLA signatory

NOISE LAB REPORT Number A-2022LAB-014-10-43859_E

MEASURING EQUIPMENT

Signal

Brüel & Kjaer - 4292 : Omni Power Sound Source

Microphone system:

Brüel & Kjaer - 4189-L-001 : 1/2" free field microphone prepolarized, inclusive 2669L TEDS Brüel & Kjaer - 4189 : 1/2" free field microphone, 6Hz to 20kHz, prepolarized Brüel & Kjaer - 2669 : 1/2" microphone preamplifier Brüel & Kjaer - 4231 : Sound calibrator 94&114dB SPL-1000Hz, Fulfils IEC 60942(2003)Class1

Number of source positions:	2	(Different sound source positions at least 3m apart.
Number of microphone positions for each source position:	8	The measurements shall be made with different microphone positions
Number of measured decays curves:	3	which are at least 1,5m apart, 2m from any sound source and 1m from
Total number of measurements with different positions		any room surface and the test specimen.)
for microphone & source:	16	

Signal processing

Brüel & Kjaer - 2716C : Power amplifier Brüel & Kjaer - 3050-A-6/0: Signal generator, 6-ch. Inputmodule LAN-XI Brüel & Kjaer - 3160-A-042: Signal generator, 4/2-ch. Input/output module LAN-XI Brüel & Kjaer : PULSE Labshop Version 13.5 A PC with all necessary software

Reverberation room Dimensions of the room:

Total volume :	298,3 m³
Length:	9,99 m
Width	4,97 m
Height	5,98 m
Volume door opening :	1,32 m³
Total area:	279,9 m²
I _{max} = 12,65 m ≤ 1,9 V ^⅓	

In order to improve the diffusivity, the use of diffusers is necessary

The test specimen shall have a maximum area of 15,62 m², which depends on the room volume



LAC N° 451-TEST

NBN EN ISO 17025:2017 EA MLA signatory

NOISE LAB REPORT Number A-2022LAB-014-10-43859_E

TEST METHOD

The tests were conducted in accordance with the provisions of the test method EN ISO354:2003. A detailed description of the test set up has been given in the figures of annex 1 of this report.

The measurement method can be simply described as follows:

Essence of the test is in measuring of the reverberation time in the empty reflecting room and in the same room with the test sample inside it. The sound-absorption properties of a material depend on how the material is mounted during the test. Annex B of ISO 354:2003 specifies several different standard mountings that shall be used during a test for sound absorption. Normally a test specimen is tested using only one of the specified mountings.

From these reverberation times, the equivalent sound absorption area of the test specimen, is calculated by using Sabine's equation. Measurement is carried out in ranges of 1/3 octave and interval from 100Hz to 5000Hz.

The equivalent sound absorption area of the empty reverberation room, A1, in square metres, shall be calculated using the formula (1):

[m²] (1)

[m²] (2)

 $A_1 = 55,3 \text{ V} / (c_1 T_1) - 4 \text{Vm}_1$

The equivalent sound absorption area of the reverberation room containing a test specimen, A2, in square metres, shall be calculated using the formula (2) :

 $A_2 = 55,3 V / (c_2T_2) - 4Vm_2$

The equivalent sound absorption area of the test specimen, AT, in square metres, shall be calculated using the formula (3):

$A_T = A_2 - A_1 = 55.3 V (1/c_2T_2 - 1/c_1T_1) - 4V(m_2 - m_1)$	[m²]	(3)
--	------	-----

The sound absorption coefficient of a plane absorber or a specified array of test objects shall be calculated using the formula (4):

	α	$_{\rm S}$ = A _T /	S	(4)
whereas:	A ₁		=	The equivalent sound absorption area of the empty reverberation room in square metres
	A ₂		=	The equivalent sound absorption area of the reverberation room containing a test specimen in square metres
	V	=		volume , in cubic metres, of the empty reverberation room [m ³]
	c ₁ ,c ₂	=		the propagation speed of sound in air, in [m/s], calculated using the formula
				(in function of the temperature in the room during the test)
				c=331 + 0,6 t with t= the air temperature in degrees Celsius
				for temperatures in the range of 15°C to 30°C
	T ₁		=	the reverberation time, in seconds, of the empty reverberation room
	T ₂		=	the reverberation time, in seconds, of the reverberation room after the test specimen has been introduced
	m ₁ ,m ₂		=	the power attenuation coefficient, in reciprocal metres, calculated according to ISO 9613-1:1993
	A _T		=	The equivalent sound absorption area of the test specimen in square metres
	S		=	the area, in square metres, covered by the test specimen
	α _s		=	the sound absorption coefficient

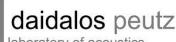
SPECIAL MEASUREMENT CONDITIONS

--

_

n/a

Template: blanco_report_belac_ISO354_alpha v17_20210319



laboratory of acoustics



NBN EN ISO 17025:2017 EA MLA signatory

NOISE LAB REPORT Number A-2022LAB-014-10-43859_E

RATING OF SOUND ABSORPTION

α_{p} PRACTICAL SOUND ABSORPTION COEFFICIENT

Frequency-dependent value of the sound absorption coefficient which is based on measurements on one-third-octave bands in accordance with ISO 354 and which is calculated in octave bands in accordance with the standard ISO 11654:1997. The practical sound absorption coefficient, api, for each octave band i, is calculated from the arithmetic mean value of the three one-third octave sound absorption coefficients within the octave. The mean value is calculated to the second decimal and rounded in steps of 0,05 and maximized to 1,00 for rounded mean values > 1,00

α_w WEIGHTED SOUND ABSORPTION COEFFICIENT

The weighted sound absorption coefficient is determined as a single number value from the practical sound absorption coefficients from 250 Hz to 4000 Hz. The practical sound absorption coefficient is calculated according to ISO 11654:1997. Single-number frequency-independent value which equals the value of the reference curve at 500 Hz after shifting is as specified in the standard ISO 11654:1997.

SHAPE INDICATORS, L,M,H

Whenever a practical sound absorption coefficient api exceeds the value of the shifted reference curve by 0,25 or more, one or more shape indicators shall be added, in parantheses, to the aw value.

If the excess absorption occurs at 250 Hz, use the notation L.

If the excess absorption occurs at 500 Hz or 1000 Hz, use the notation M.

If the excess absorption occurs at 2000 Hz or 4000 Hz, use the notation H.

NOISE REDUCTION COEFFICIENT NRC

The NRC is a single-number index determined in a lab test and used for rating how absorptive a particular material is. This industry standard ranges from zero (perfectly reflective) to 1 (perfectly absorptive). It is simply the average of the mid-frequency sound absorption coefficients (250, 500, 1000 and 2000 Hertz) rounded to the nearest 5%.

SOUND ABSORPTION AVERAGE SAA

NRC is being replaced by the Sound Absorption Average (SAA), which is described in the current ASTM C423-09a. The SAA is a single-number rating of sound absorption properties of a material similar to NRC, except that the sound absorption values employed in the averaging are taken at the twelve one-third octave bands from 200 Hz to 2500 Hz, inclusive, and rounding is to the nearest multiple of 0.01.

The NRC and SAA results are not within the scope of the accreditation.

Test results related to tested object only. The test results should not be considered as material constants, the absorption depends not only on the material itself. The method of construction, the size of the material surface and its place in the room, affect the sound absorption characteristics of the test element.

ACCURACY

The accuracy of the absorption coefficients as calculated can be expressed in terms of repeatability of measured reverberation times (tests within one laboratory) and reproducibility (between various laboratories)

met

The expanded uncertainty under reproducibility conditions, U, is calculated in accordance to the standard ISO 12999-2 for the confidence level of 95%, used the coverage factor k=2



- u = uncertainty under reproducibility conditions
- k = coverage factor (k=2 for a confidence level of 95%)
 - U = expanded uncertainty under reproducibility conditions

This standard specifies how to calculate :

- the uncertainty of sound absoption coefficients and equivalent sound absorption areas measured according to ISO 354

- the uncertainty of the practical and weighted sound absorption coefficients determined according to ISO 11654

The numbers given are derived form inter-laboratory measurements with different types of test specimens including suspended ceilings, mineral wool, foams.

αs





Hac-MRA

NBN EN ISO 17025:2017 EA MLA signatory

NOISE LAB REPORT Number A-2022LAB-014-10-43859_E

SOUND ABSORPTION COEFFICIENT

EN ISO 354:2003	Acoustics - Measurement of sound absorption in a reverberation room						
EN ISO 11654:1997	Acoustics - Sound absorbers for use in buildings - Rating of sound absorption						
dentification number of test el	ement: 10				Test date	: 29/0	1/2020
Reverberation room:		V =		298,3 m³	S _{tot} =	=	279,9 m ²
Room conditions during measu	irements:		Empty room		With testeleme	ent	
Temperature:		T =	18,7		18,6	°C	
Atmospheric pressure	9:	p =	100,5		100,7	kPa	
Relative humidity :		h _r =	55		56	%	
Type of test element:	Plane absorber						
Construction characteristics:	Mounting type in line with ISO3 Area of test element:	54 Annex B: Type	A mounting (direc	11,67 m²	oom surface)		
	Total thickness:			9 mm			
	Number of layers, including a Connection of layers:	iir spaces: /		1			

f(Hz)	T ₁ (s)	T ₂ (s)	αs	±U (k=2)	1,20
50					α_{s} curve $-$
63					
80					1,00 shifted a _w ref-curve —
100	9,88	9,60	0,01	± 0,03	
125	8,85	8,16	0,04	± 0,04	0,90
160	9,72	9,11	0,03	± 0,04	
200	10,41	8,83	0,07	± 0,05	e" 0,80
250	10,15	8,50	0,08	± 0,04	
315	9,68	8,74	0,05	± 0,04	
400	8,87	7,67	0,07	± 0,04	
500	9,04	7,07	0,13	± 0,04	
630	9,71	6,80	0,18	± 0,05	<u><u> </u></u>
800	9,54	6,08	0,25	± 0,05	** 0,80 0,70
1000	9,42	5,28	0,34	± 0,06	g 0,40
1250	8,59	4,49	0,44	± 0,07	
1600	7,54	3,81	0,54	± 0,07	0,30
2000	6,51	3,26	0,63	± 0,07	0.20
2500	5,44	2,75	0,75	± 0,08	0,20
3150	4,44	2,34	0,84	± 0,08	0,10
4000	3,50	1,96	0,94	± 0,09	
5000	2,72	1,66	0,99	± 0,08	0,00
f(Hz)	α _p	±U (k=2)			 1000 125 1250 1600 2500 2500 630 630 630 630 630 1250 1250<
125	0,05				f (Hz)
250	0,05	± 0,04			1 (112)
500	0,15	± 0,08			
1000	0,35	± 0,08		α _w = 0,25	
2000	0,65	± 0,08		Sound ab	osorption class: E SAA = 0,29 **
4000	0,90	± 0,10			* It is strongly recommended to use this single- number rating in combination with the

Requested by: Texdecor, Rue d'Hem, 2,59780 Willems TESTELEMENT: (product name, for details see Annex 2)

Texdecor - SlimPanel 9mm

complete sound absorption coefficient curve ** These results are not within the scope of the accreditation





NBN EN ISO 17025:2017 EA MLA signatory

NOISE LAB REPORT Number A-2022LAB-014-10-43859_E

ANNEX 1: Description test items by manufacturer

The test sample description given by manufacturer is checked visually as good as possible by the laboratory. The correspondence between the test element and the commercialized product is the sole responsibility of the manufacturer

Texdecor - SlimPanel 9mm manufacturer: Texdecor type: Felt wallcovering application: wall / ceiling / floor composition: Polyester made from recycled plastic bottles felt density: 2 kg/m² thickness: 9 mm

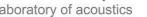
photo: Section view of the felt wallcovering SlimPanel 9mm



photo: view side









NBN EN ISO 17025:2017 EA MLA signatory

NOISE LAB REPORT Number A-2022LAB-014-10-43859_E

ANNEX 2: Technical datasheet

The test sample description given by manufacturer is checked visually as good as possible by the laboratory. The correspondence between the test element and the commercialized product is the sole responsibility of the manufacturer

More information can be obtained from Texdecor





Hac-mra

11/1

NBN EN ISO 17025:2017 EA MLA signatory


NOISE LAB REPORT Number A-2022LAB-014-10-43859_E

ANNEX 3: photographs of the test element or the test arrangement

Description of the assembly or drawing or photo

The test specimen was installed as a type A mounting specified in Annex B of ISO 354:2003. To form the test specimen, multiple SlimPanels with thickness 9 mm were placed together. The panels were laid directly on the floor without the use of adhesive materials. To prevent the side edges from absorbing sound, the perimeter of the sample is covered with a non sound absorbing tape. The test specimen measures 3.665 m x 3.185 m, surface area 11.67 m², ratio of width:length 1:0.87.

Photo of the test setup:











NBN EN ISO 17025:2017 EA MLA signatory

NOISE LAB REPORT Number A-2022LAB-014-10-43859_E

ANNEX 4: Sketch of the test room

The test room was built and finished according ISO 354.

